



ORONO SCHOOLS 2022 Pay 2023 Levy

Final - Truth in Taxation December 12, 2022 • 7 p.m.

Minnesota State Law Requires:

A Public Meeting...

- Between November 24th & December 30th
- Meeting starts after 6:00pm
- May be part of a regularly scheduled meeting
- May adopt the final levy at the same meeting
- Must allow for public comments

... and a Presentation of:

- Current Year Budget
- Prior year actual revenue & expenditures
- Proposed property tax levy including % of increase
- Specific purposes & reasons taxes are being increased



Truth in Taxation Agenda

- 1. Points of Pride
- 2. Mission and Guiding Values
- 3. School Funding
- 4. District Budget
- 5. District's Proposed Tax Levy for Taxes Payable in 2023
- 6. Public Comments & Questions



Orono Points of Pride

- Orono High School: #1 Traditional High School in Minnesota: U.S. News and World Report
- Orono High School: 2021 and 2022 "Reader's Choice Award" for Best Public School, Sun Sailor Newspapers
- Orono Schools #1 District with Best Teachers in Minnesota, Niche.com
- ASBO Certificate of Excellence in Financial Reporting







90%
Post-secondary
education

187
AP
Scholars

AP Capstone
Diplomas

85%
Participation in activities



Mission and Guiding Values

Mission

Our students will maximize their potential in life because of their experiences in Orono Schools.

Values

Excellence: Encourage students, staff and administration to reach their highest levels of personal achievement.

Fortitude: Building qualities of courage, perseverance and resilience.

Relationships: Promote respectful and caring relationships.

Inclusion: Embracing diverse and unique needs, backgrounds, ideas and talents.

Global Perspective: Inspire learners to be engaged citizens in the modern world.

Stewardship: Demonstrate constant accountability through responsible planning and use of resources.

Orono Financial Stewardship

Moody's Investors Service has affirmed the district's Aa2 rating.

The Aa2 issuer rating reflects the Orono Public School District's:

- stable tax base
- strong enrollment demand
- and solid financial profile.

The district prides itself on responsible financial management and oversight to best serve our students and the community for the long term.



Education Funding is Highly Regulated

School Funding is controlled by the MN Legislature

Minnesota Constitution ARTICLE XIII

MISCELLANEOUS SUBJECTS - Section 1

"UNIFORM SYSTEM OF PUBLIC SCHOOLS. The stability of a republican form of government depending mainly upon the intelligence of the people, it is the duty of the legislature to establish a general and uniform system of public schools. <u>The legislature shall make such provisions by taxation or otherwise</u> as will secure a thorough and efficient system of public schools throughout the state."

State Sets:

- Formulas which determine revenue; most revenue based on specified amounts per pupil
- Tax policy for local schools
- Maximum authorized property tax levy (districts can levy less but not more than amount authorized by state, unless approved by voters)

State also authorizes school board to submit referendums for operating and capital needs to voters for approval

Growing Dependence on Referendum Revenue

- In 1992-93, 65% of districts had operating referendum revenue averaging \$332 per pupil
- For 2022-23, all Minnesota districts have referendum revenue and/or local optional revenue levy authority averaging \$1,475 per pupil
 - Referendum revenue including Local Optional Revenue (LOR) provides 18.8% of General Fund operating revenue and of this amount, approximately \$2,000 is a voter approved operating referendum while \$724 is Local Optional Revenue (LOR)
 - In November 2016, voters renewed the District's operating referendum through the 2026-2027 school year



Reliance on Technology Levy

- In November 2001, voters approved the District's first technology levy
- Technology levies may be authorized for up to ten years
- In November 2011, 73% of the district's voters approved extending the technology levy
- In November 2022, 66% of the district's voters approved extending the technology levy and it is included in the levy presented this evening
- This technology levy will fund \$1.2 million for technology next year which is the first year of its ten-year voter re-authorization



Budget Information

Because approval of the school district budget lags the certification of the tax levy by six months, the state requires only current year budget information and prior year actual financial results be presented at this hearing. The Fiscal 2023-2024 budget will be set in June 2023.

All school district budgets are divided into separate funds, based on purposes of revenue, as required by law

Orono District Funds:

- General
- Food Service
- Community Service
- Building Construction
- Debt Service
- Custodial
- Internal Service
- OPEB Trust
- OPEB Debt Service





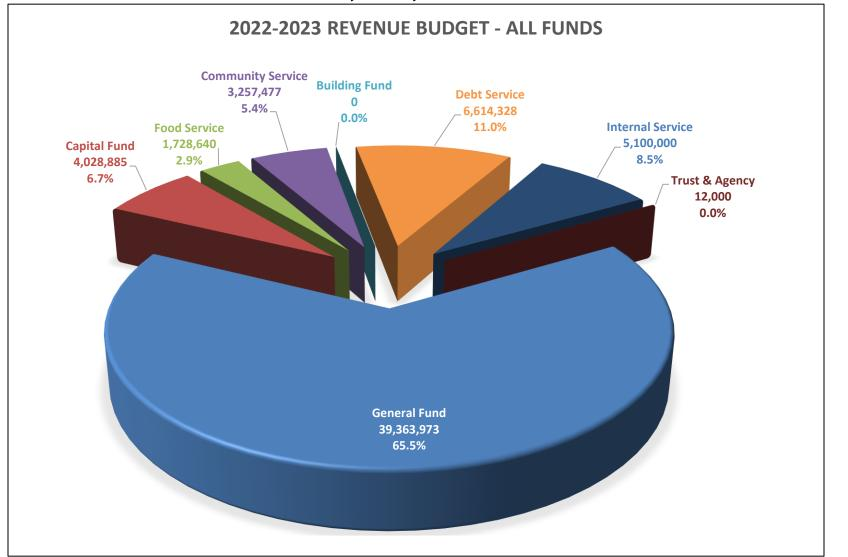
Budget for Fiscal Year 2022 and FY 2023

DEPARTMENT OF EDUCATION	Division of School Finance 1500 Highway 36 West Roseville, MN 55113-4266				District Revenues and Expenditures Budget for Fiscal Year (FY) 2022 and FY 2023							ED-00110-44		
General Information: Minnesota	Statu	ites, section 12	23B.	.10, requires	tha	t every schoo	ol bo	oard shall pub	lish	the subject da	ata d	of this report		
District Name:	ISD 2	278 Orono Publi	c Sc	chools							Dis	trict Numbe		0278
Fund	Ве	FY 2022 ginning Fund Balances	Re	' 2022 Actual evenues and ransfers In	Ex	2022 Actual spenditures nd Transfers Out		une 30, 2022 Actual Fund Balances	R	2023 Budget evenues and Transfers In	Ех	2023 Budget openditures od Transfers Out	Pro	ne 30, 2023 jected Fund Balances
General Fund/Restricted	\$	1,697,167	\$	3,010,194	\$	4,034,913	\$	672,448	\$	4,445,992	\$	4,413,399	\$	705,041
General Fund/Other	\$	6,314,491	\$	38,250,520	\$	40,456,327	\$	4,108,684	\$	38,946,866	\$	38,944,089	\$	4,111,461
Food Service Fund	\$	450,413	\$	2,446,795	\$	1,973,641	\$	923,567	\$	1,728,640	\$	1,717,114	\$	935,093
Community Service Fund	\$	494,157	\$	3,430,197	\$	3,156,159	\$	768,195	\$	3,257,477	\$	3,165,010	\$	860,662
Building Construction Fund	\$	-	\$	1,586,058	\$	762,108	\$	823,950	\$	-	\$	1,456,760	\$	(632,810)
Debt Service Fund	\$	768,397	\$	6,280,702	\$	5,990,787	\$	1,058,312	\$	6,250,548	\$	6,039,203	\$	1,269,657
Trust Fund	\$	-	\$	-	\$	-	\$	-	\$	-	\$	-	\$	
Internal Service Fund	\$	1,460,383					\$	1,725,293					\$	2,477,383
* OPEB Revocable Trust Fund	\$	-	\$	-	\$	-	\$	-	\$	-	\$		\$	-
OPEB Irrevocable Trust Fund	\$	3,798,585	\$	(98,682)	\$	246,637	\$	3,453,266	\$	12,000	\$	275,000	\$	3,190,266
OPEB Debt Service Fund	\$	83,916	\$	361,026	\$	372,032	\$	72,910	\$	363,780	\$	362,438	\$	74,252
Total - All Funds	\$	15,067,509	\$	55,266,810	\$	56,992,604	\$	13,606,625	\$	55,005,303	\$	56,373,013	\$	12,991,005



2022-23 Revenue by Fund

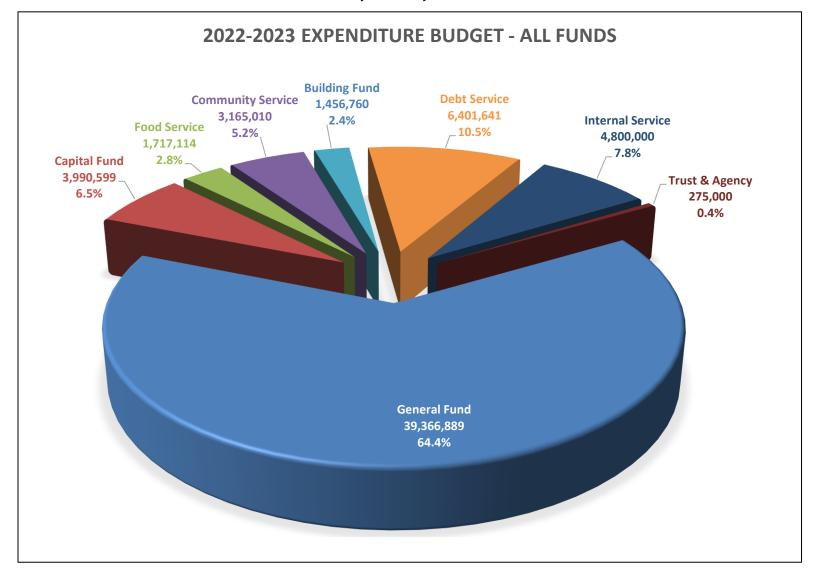
\$60,105,303





2022-23 Expenditures by Fund

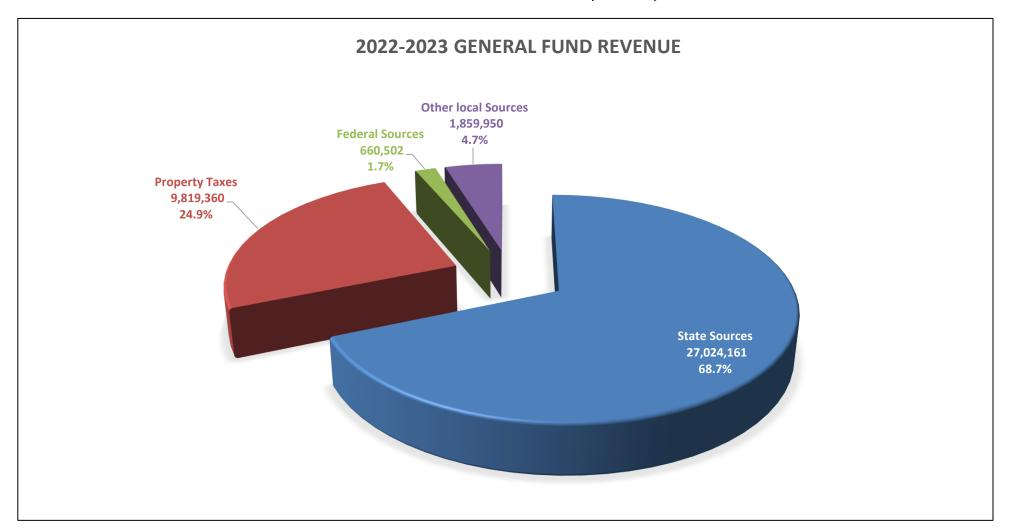
\$61,173,013





2022-23 Revenues by Source

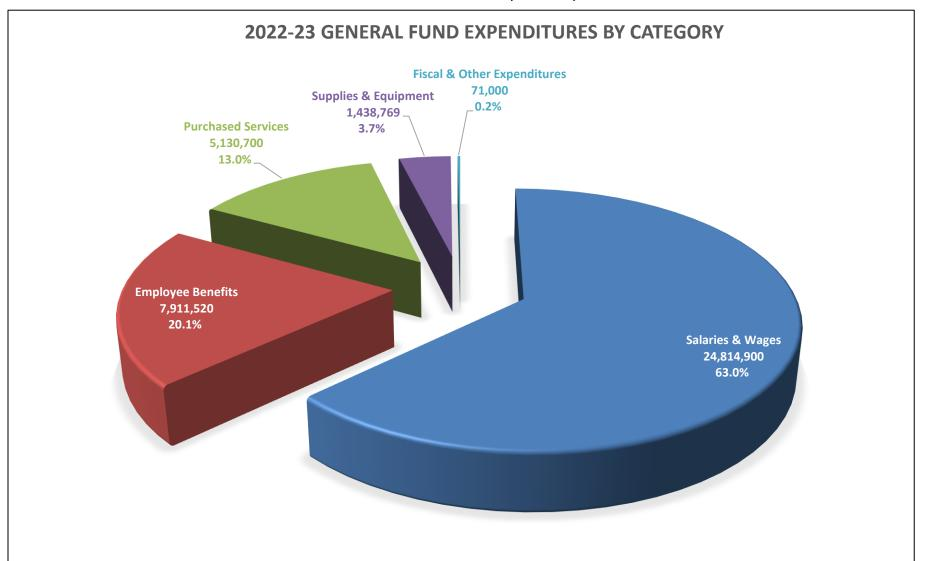
General Fund \$39,363,973





2022-23 Expenditures by Object Area

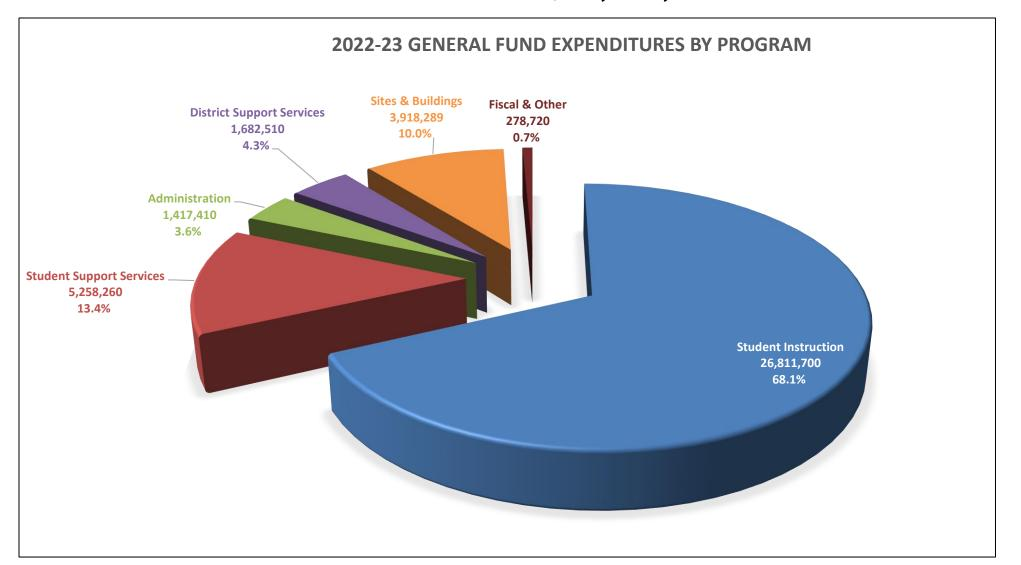
General Fund \$39,366,889





2022-23 Expenditures by Program Area

General Fund \$39,366,889





Payable 2023 Property Tax Levy

- Determination of levy
- Comparison of 2022 to 2023 levies
- Specific reasons for changes in tax levy



Property Tax Background

- Every owner of taxable property pays property taxes to various "taxing jurisdictions" (county, city/township, school district, special districts) in which property is located
- Property taxes are spread (or allocated) based upon the property's value
- Each taxing jurisdiction sets own tax levy, often based on limits in state law
- County sends bills, collects taxes from property owners, and distributes funds back to other taxing jurisdictions

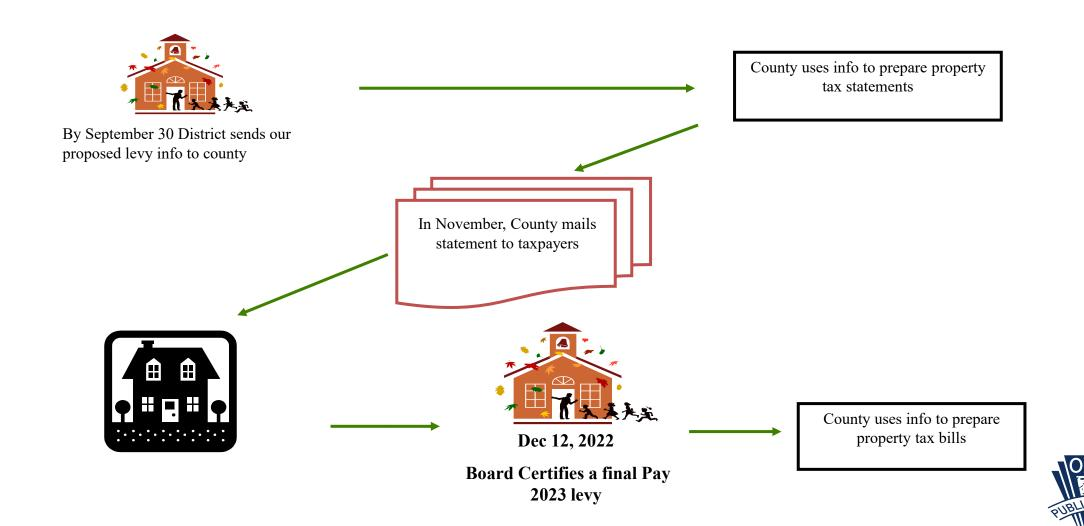


School District Property Taxes

- Each school district may levy taxes in over 40 different categories
- "Levy limits" (maximum levy amounts) for each category are set by
 - State law
 - Voter approval
- Minnesota Department of Education (MDE) calculates detailed levy limits for each district



Property Taxes – Key Steps in the Process



2023 Property Tax Levy Highlights

Actual 2021 PAY 2022	Maximim Allowed 2022 PAY 2023	Recommended 2022 PAY 2023	
FY2023	FY2024	FY2024	\$ Change
\$ 13,008,380.16	\$ 13,977,486.56	\$ 13,895,486.56	\$ 887,106.40
\$ 320,328.25	\$ 297,767.02	\$ 297,767.02	\$ (22,561.23)
\$ 6,614,328.30	\$ 6,393,784.19	\$ 6,393,784.19	\$ (220,544.11)
\$ 19,943,036.71	\$ 20,669,037.77	\$ 20,587,037.77	\$ 644,001.06
			3.23%
	2021 PAY 2022 FY2023 \$ 13,008,380.16 \$ 320,328.25 \$ 6,614,328.30	2021 PAY 2022 FY2023 2022 PAY 2023 FY2024 \$ 13,008,380.16 \$ 13,977,486.56 \$ 320,328.25 \$ 297,767.02 \$ 6,614,328.30 \$ 6,393,784.19	2021 PAY 2022 FY2023 2022 PAY 2023 FY2024 2022 PAY 2023 FY2024 \$ 13,008,380.16 \$ 13,977,486.56 \$ 13,895,486.56 \$ 320,328.25 \$ 297,767.02 \$ 297,767.02 \$ 6,614,328.30 \$ 6,393,784.19 \$ 6,393,784.19



2023 Property Tax Levy Highlights

- ➤ **General Fund Levy** increased by \$887,106 and includes Long-Term Facilities Maintenance revenue restricted under statute for Indoor Air Quality (IAQ) projects and replacement of building components exceeding their useful life
- > Community Service Fund levy decreased by \$22,561
- ➤ Debt Service Fund levy decreased by \$220,544.

Total levy increase of \$644,001 or 3.23% for 2023



Tax Credit Options for Homeowners

Minnesota Homestead Credit Refund "Circuit Breaker"

- Has existed since 1970s
- Available each year to owners of homestead property (applies to taxes paid on house, garage and one acre for ag homestead property)
- Annual income must be approximately \$119,790 or less (income limit is higher if you have dependents)
- Sliding scale refund based on income and total property taxes
- Maximum refund for homeowners is \$2,930
- Also available to renters
- Complete state tax form M-1PR (<u>www.revenue.state.mn.us</u>)

Minnesota Special Property Tax Refund

- Available each year to owners of homestead properties with a gross tax increase of at least 12% and \$100 over prior year
- Refund is 60% of amount by which tax increase exceeds greater of 12% or \$100, up to a maximum of \$1,000
- No income limits
- Complete state tax form M-1PR (<u>www.revenue.state.mn.us</u>)



Tax Credit Options for Homeowners

Senior Citizen Property Tax Deferral

- Allows people age 65 and older with household income of \$60,000 or less to defer a portion of property taxes on their home
- You have lived in, owned your home, and had it homesteaded for the last 15 years
- Limits maximum amount of property tax paid to 3% of household income
- Additional taxes are deferred, not forgiven
- Provides predictability; amount of tax you pay will not change for as long as you participate in the program
- Deferred property taxes plus accrued interest must be paid when home is sold or homeowner(s)
 dies



Public Comment



LEVY APPROVAL

The District recommends the Board of Education:

- ➤ Approve the 2022 Pay 2023 Levy in the amount of \$20,587,037.77
- ➤ Direct the Board Clerk to certify the levy in the amount listed above to the Hennepin County Auditor

